


Smart RG 808

Internet Modem Set Up Guide





Setting up your High Speed Internet Service

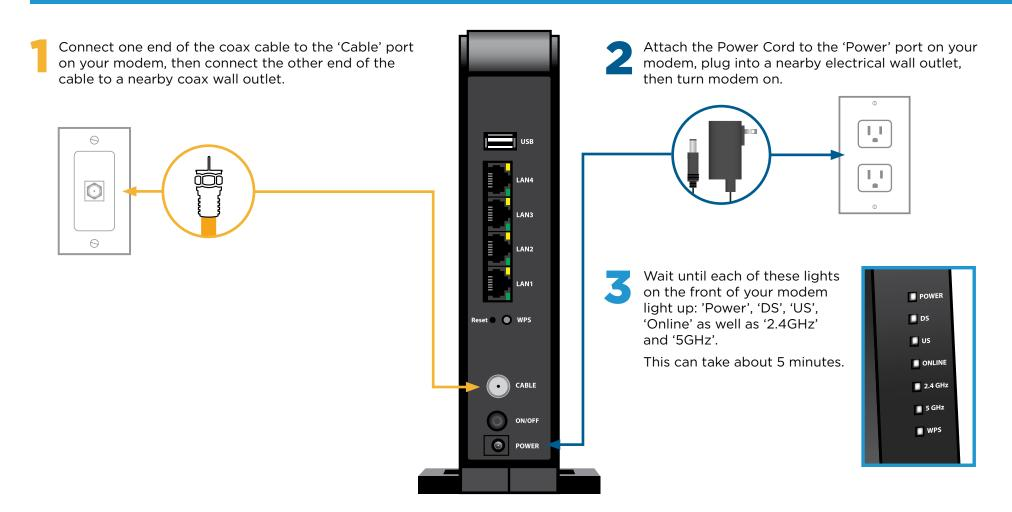


Before you begin:

- > Review contents of your install kit:
 - A coax cable to connect to the network
 - An ethernet cable to connect your device
 - Cable Modem 808 Internet modem and power cord

> Read through instructions
You can find additional self-help
resources at distributel.ca/support.

Part 1: Connecting the modem




To connect your devices see instructions on the reverse side of this guide.



For information on our products and services, visit **distributel.ca**

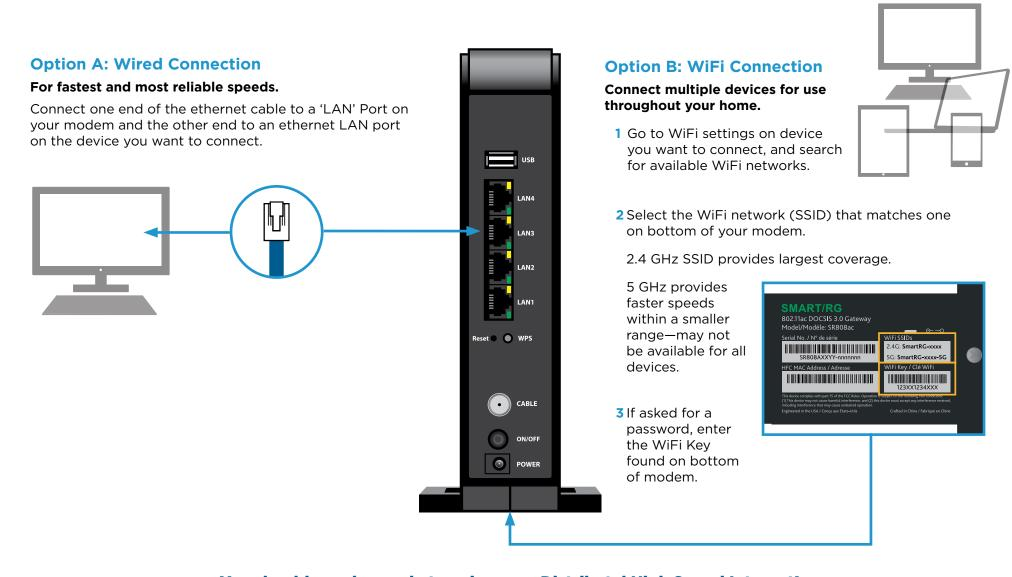
Contact our Customer Support team at 1-877-810-2877



Setting up your High Speed Internet Service



Part 2: Connecting your devices



You should now be ready to enjoy your Distributel High Speed Internet!

For help changing your WiFi network name or WiFi password and for additional security tips visit distributel.ca/support.